# Adding, upgrading, downgrading, and changing your services

You are in control of the number and depth of the RescueGroup.org services that you use. You can add services to your existing account, modify the services you use by upgrading or downgrading them, and you can cancel services you don't use at any time. You can view the services you are currently signed up for and also view the price you pay for them and the due date for your invoice.

0	) wr	Where do I find it?								
					oving services is d					nt
	Ad	iministration. Fo	r a full descriptio	n of all of the me	nu choices, see th	ie About accour	it administratio	n section of this g	guide.	
		Account Admin	istration							🖂 New Messagi
		Contact Information	Billing Information	Invoices	Website Hostname	Data Recovery	Audit Log	Your Services	Upgrade Services	
		Newsletters	Service Status	Messaging Settings						
	1.14									

This chapter includes:

- How to upgrade your services
- How to downgrade your services
- How to change your services

For a brief description of each of our services, please view our slide presentation here.

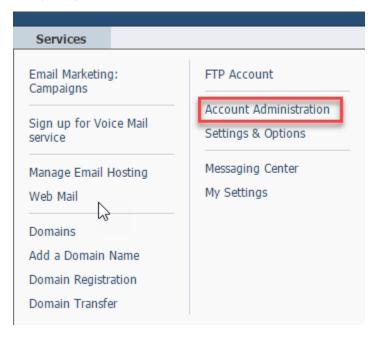
You can also watch videos about our services here.

#### On this page:

- Add a service
- Upgrade a service
- Downgrade a service
- Cancel a service
- Here's a video to help you in upgrading, downgrading, and removing services (adding and removing)
- Closing your account completely

#### Add a service

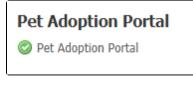
Thank you for your confidence in us! To add more services, access the Account Administration menu by clicking Services > Account Administration.



From there, the following menu opens. To view your current services at any time, along with the due date for your invoice, if fees apply, click the **Your Services** link, and to upgrade or add services, click the **Upgrade Services** link.

Account Administration								🖂 New Messages (4)
Contact Information	Billing Information	Invoices	Website Hostname	Data Recovery	Audit Log	Your Services	Upgrade Services	
Newsletters	Service Status	Messaging Settings						

That link opens a list of your current services, with a green check mark next to those you are currently using.

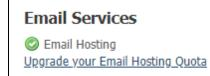


To add a service, click the link under the name of the service.



#### Upgrade a service

The best way to upgrade a service, is to go to the Services > Account Administration > Upgrade Services area, then click the link under the name of the service you want to upgrade.



### Downgrade a service

You can also downgrade services (decreasing the amount of the service you use) or cancel them entirely by using the same link Services > Account Administration and clicking the Your Services link.

Your Services

The page that opens lists your active services as well as those you've terminated.

Home Services -	Domains 👻	Billing - Support - Ope	en Ticket					Hello.	.1 +
▼ View		My Products 8	& Serv	ices					
O Active	2	Portal Home / Client Area / My Product	s & Services						
O Pending	0					_			_
O Suspended	0	Showing 1 to 2 of 2 entries				- C	h.,		
O Terminated	0	Product/Service	ĻΈ	Pricing	1†	Next Due Date	11	Status	ļì
O Cancelled	0	Nickel Website Hosting demo3.rescuegroups.org		\$0.00 USD Quarterly		05/18/2018	[	Active	

Click the service you want to change. The service page opens.

From the Actions sidebar, click the Upgrade/Downgrade menu option.

Now, choose the package you want to downgrade your current package to from the options listed, and complete the steps presented to switch to the selected downgraded service.

#### Cancel a service

You can cancel any services by going to the **Your Services** page, clicking the appropriate service. and then clicking the **Request Cancellation** button to cancel the service. (This can also be done from the **Actions** menu on the left navigation bar.)

★ Overview	Manage Product
Information	Portal Home / Client Area / My Products & Services / Product Details
🖌 Actions 🔥	
Upgrade/Downgrade	
Request Cancellation	-
	Email Marketing (500/month)
	Email Marketing Services
	ACTIVE
	Upgrade Request Cancellation

A cancellation request will be sent to RescueGroups.org. In most cases, the service will be immediately canceled and removed from your account. In some cases, the service will cancel on its renewal date.

Any unpaid invoices for the canceled service will also be canceled.

If you have any questions or concerns after canceling a service please contact RescueGroups.org support.

## Here's a video to help you in upgrading, downgrading, and removing services (adding and removing)

#### Closing your account completely

If your organization wishes to close your account completely first be sure you have backed-up all of your information (here is a FAQ from our knowledge base with more information; When closing an organization how can I backup or export the data?). Then, have one of your authorized contacts open a support ticket by emailing support@rescuegroups.org from their authorized contact email. If you are not sure who your authorized contacts are please open a support ticket and our support team can assist.

#### **Popular Questions**

We can't find any questions. Check the topic exists.

#### Have a question about this topic?